## COVID-19 Cases in Evanston

#### Mayor Stephen H. Hagerty



April 27, 2020





Stay home as much as possible and only go out for essential activities.



Maintain a healthy distance of at least six feet when in public.



Cover your face with a cloth covering in accordance with City Order.

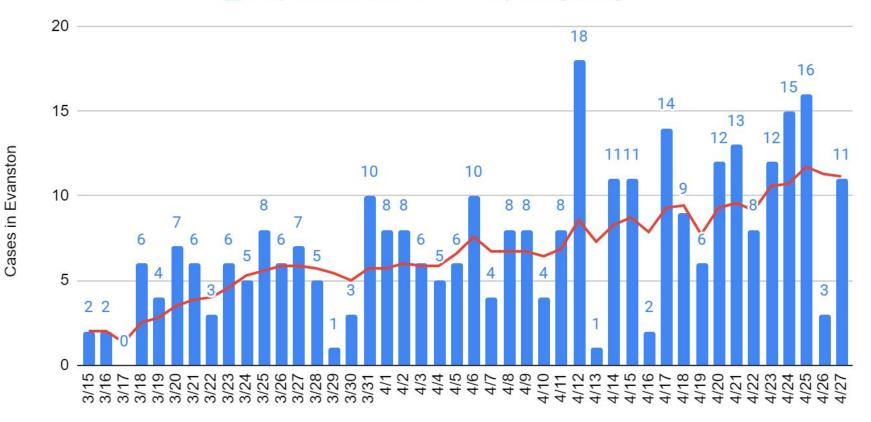
For information regarding COVID-19, visit cityofevanston.org/covid19



#### **Daily COVID-19 Cases in Evanston**

#### Confirmed Daily COVID-19 Cases in Evanston

Daily Cases in Evanston - 7-Day Moving Average

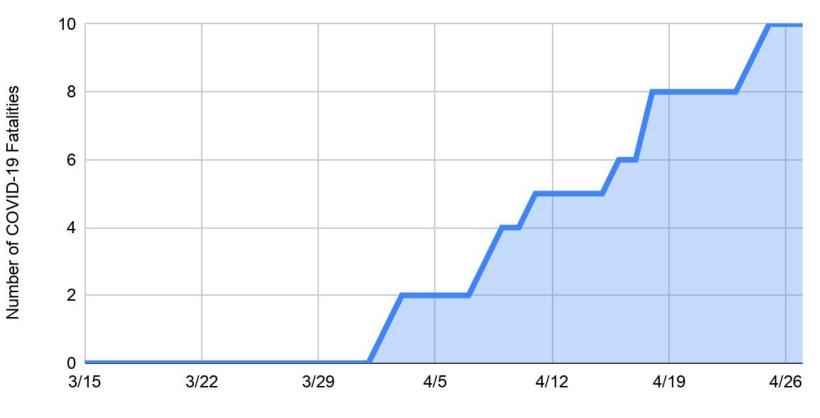


Date



## **Evanston COVID-19 Fatalities**

**Evanston COVID-19 Fatalities** 



Time

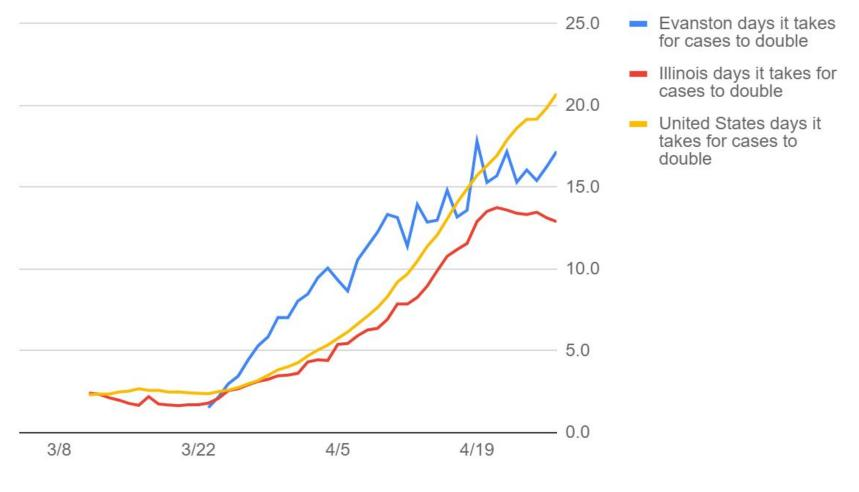


#### **Evanston compared to State of Illinois and U.S.**

	Evanston	Illinois	United States
Population	74,756	12,740,000	327,200,000
Cases	318	45,883	981,134
Deaths	10	1983	9,655
Days to double	17.2	12.9	20.7



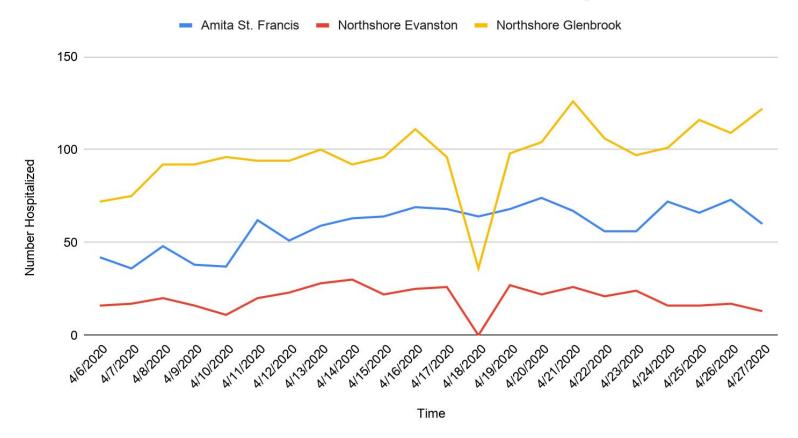
#### **Days For Cases to Double**

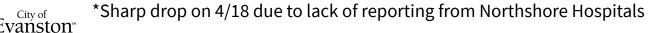




#### **Northshore and Amita St. Francis Daily COVID-19 Hospitalizations**

Northshore and Amita St. Francis COVID-19 Hospitalizations



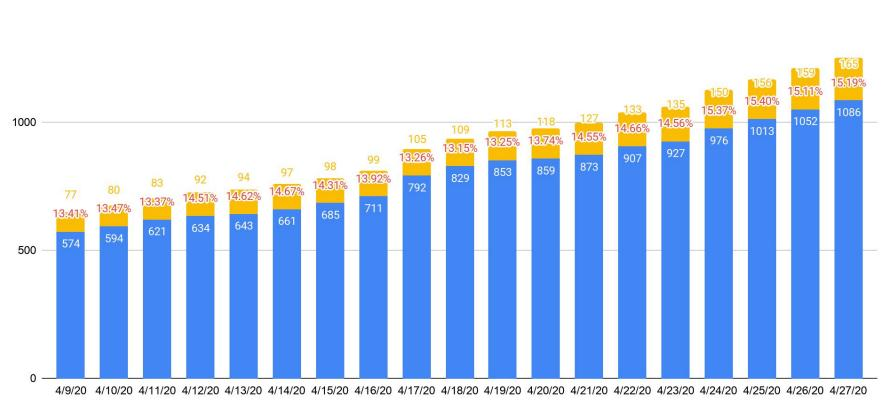


City of

#### **COVID-19 Tests and Positive Results - Zip Code 60201**

#### COVID-19 Tests and Positive Results in Zip Code 60201

📒 60201 Positive 📕 Percent Positve 📘 60201 - Tested



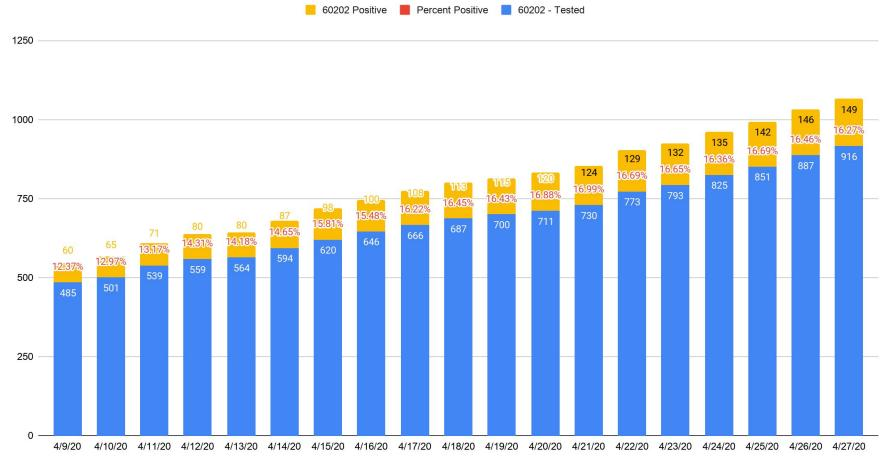
Date



1500

#### **COVID-19 Tests and Positive Results - Zip Code 60202**

COVID-19 Tests and Positive Results in Zip Code 60202



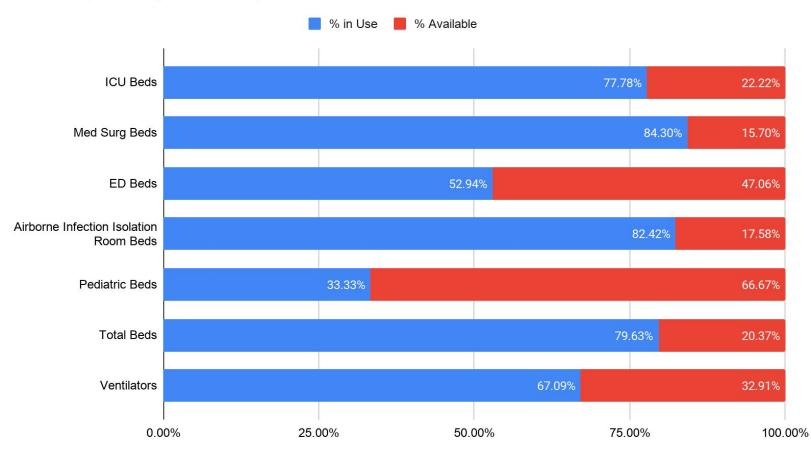
Date



#### Hospital Capacity as of 4/27 9:00 Hrs.

#### Amita St. Francis, Northshore Evanston, Skokie and Glenbrook Hospitals

Total Hospital Capacity on April 27, 2020 as of 0900 HRS.





## **Senior Care Facilities Confirmed Cases**

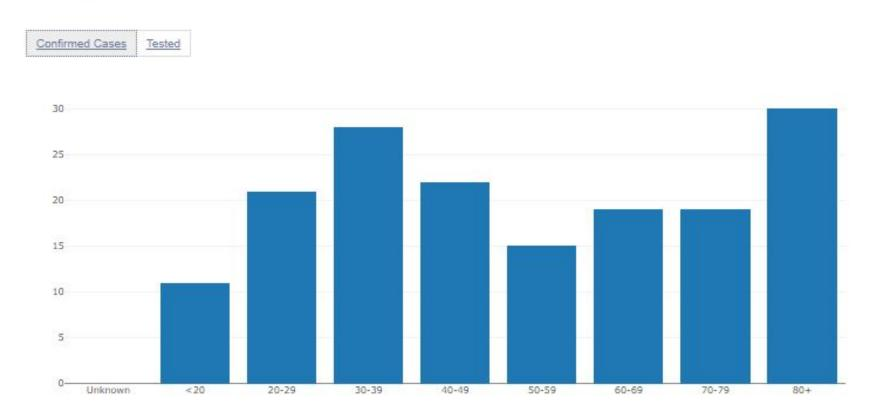
Confirmed Cases and deaths as of 27 APR 2020 as of 4PM CST

Facility	# Staff	# Residents	# deaths
Albany Care	2	0	0
Aperion Care	5	11	0
Grove of Evanston	10	7	0
Mather of Evanston	1	3	0
Symphony of Evanston	8	4	1
Three Crowns	3	21	6
Westminster-Presbyterian	10	1	0



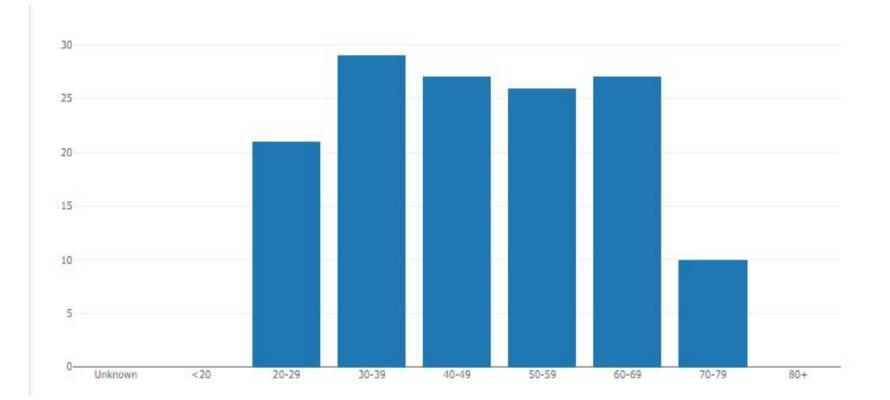
## Age Demographics Confirmed Cases as of 4/27, Zip Code: 60201 (source: IL Dept. of Public Health)

Age Demographics



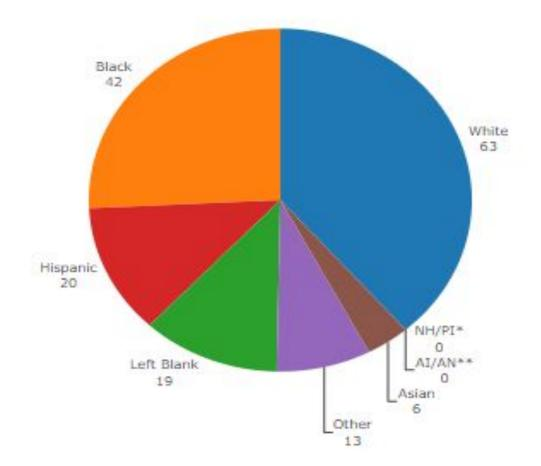


## Age Demographics Confirmed Cases as of 4/27, Zip code: 60202 (source: IL Dept. of Public Health)





# Race Demographics Confirmed Cases as of 4/27, Zip Code: 60201 (source: IL Dept. of Public Health)

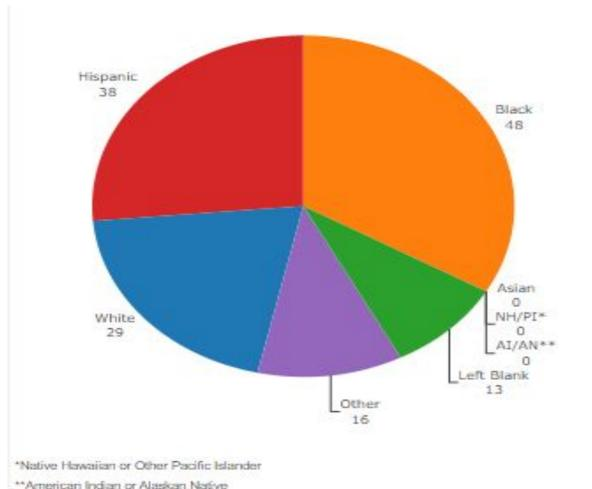




\*Native Hawaiian or Other Pacific Islander

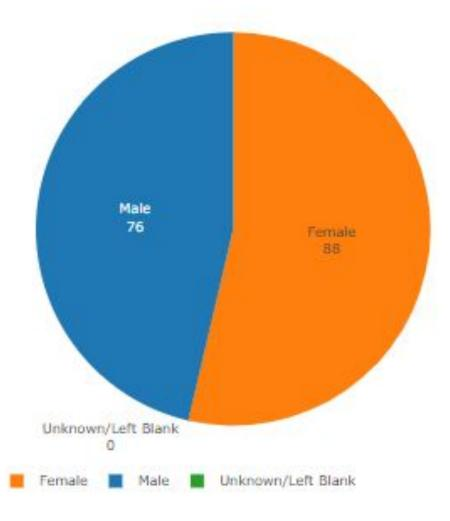
\*\*American Indian or Alaskan Native

# Race Demographics Confirmed Cases as of 4/27, Zip Code: 60202 (source: IL Dept. of Public Health)



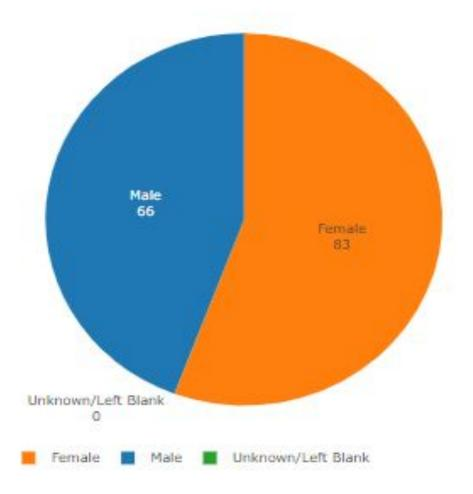


#### Gender Demographics Confirmed Cases as of 4/27, Zip Code: 60201 (source: IL Dept. of Public Health)





#### Gender Demographics Confirmed Cases as of 4/27, Zip Code: 60202 (source: IL Dept. of Public Health)









# We are which the two of two of

